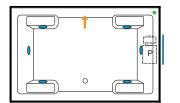


QUANTUM® 6042

Always check the website for the most updated specifications: www.americh.com



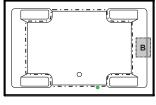
Builder Series

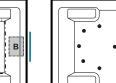


Platinum Series



Airbath System II







SUCTION

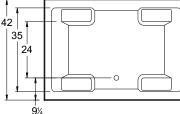
GRAB BAR

说 LIGHT ON/OFF CONTROL

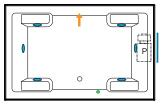
- ACCESS PANEL (MINIMUM 16" X 20")

INSTALLATION TIPS

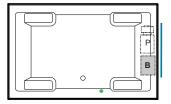
- Install according to Owner's Manual and local codes. Always consult your local plumber for recommendations.
- Certain options or altering the pump/blower location may cause the pump/blower to extend beyond the tub decking.
- Airbath III units may be $1 \frac{1}{2}' 2 \frac{1}{2}''$ taller than stated.
- Hot water supply should be 65-75% of the tub capacity or greater. •
- Cut Dimensions: 58" x 40". It is recommended to wait for unit to • arrive before cutting.
- All specifications are subject to change without notice.
- The combination of multiple systems and options may require components to stick out and/or be remotely installed in the field.



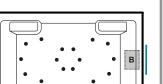
Luxury Series

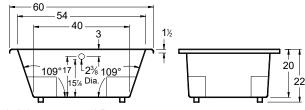


Combination (pump and blower location only)



Airbath System III





All bathtub dimensions are $\pm 1/2^4$

DIMENSIONS

60" x 42" x 22" (1524 x 1067 x 559 mm) Whirlpool Operating Gallons = 52 (Liters = 197) Gallon to Overflow = 75 (Liters = 284)

MATERIAL: Acrylic (All Americh Standard Colors)

TUB FLOOR: Textured

UNDERMOUNT: Yes

- Advise Americh when ordering to ensure there are no issues with deck mounted controls.
- Always take dimensions directly from the unit.

ELECTRICAL REQUIREMENTS

Americh recommends one 20 amp ground fault circuit interrupter (GFCI) for each power supply provided with the bathtub.

STANDARD EQUIPMENT:

Adjustable Feet

OPTIONAL ACCESSORIES

Apron (Flat Panel Only)

- Factory installed aprons may increase the overall height of the tub when ordered with certain accessories (ie. Linear Drain).
- Chromatherapy^{*} Grab Bars: 9″ ^{*}- 14″ 16″
- High Density Insulation*
- iBath Sound System
- Inline Heater (whirlpool only)
- Jets: Additional or Rotary*
- Lo Profile Tub Edge
- Ozone System (whirlpool and/or Airbath only)
- Pillows: Angle* 12"
- Remote Control Upgrade (select series only)
- Serenity Soak (tub only)
- Syllent Pump with Heated Air*
- Thermal Comfort System (TCS must be at opposite end if used with VSM)
- Tile Flange Kit
- Trim Kit Upgrade^{*}
- Vibro Sonic Massage
- (VSM must be at opposite end if used with TCS)
- Waste & Overflows Upgrades
 - Cable Drive Waste & Overflow* PVC Waste & Overflow⁺
 - Linear Waste & Overflow
- (*) Standard on Platinum Series (+) Standard on Luxury Series

CODES AND COMPLIANCE

- Americh products meet or exceed the following standards:
 - Underwriters Laboratories (UL)
 - Underwriters Laboratories Canada (cUL)
 - Canadian Standards Association (CSA)
 - ANSI Z124.1 ANSI A112-19.7
- ANSI A112.19.8

Contact Americh for additional approvals.

